

# ROBOTICS GoFa™ CRB 15000 Go far with your new helping hand



Go faster. Go further than ever. GoFa's class-leading speed, safety, and ease of use will take your business to the next level.

### Introducing GoFa

GoFa incorporates a range of features that allow it to be used safely, directly alongside human workers and without the need to design and build bulky barriers or fencing. GoFa can continuously share workspace with people, giving it maximum flexibility and efficiency. Robot and human cooperate on the same tasks, without jeopardizing productivity or safety.

#### Strong yet safe

<sup>1</sup> Safe collaborative speed will be lower, refer to the SafeMove configurator App for recommendation. Always do a safety risk assessment of your cobot application. Designed for handling payloads up to 12 kg, GoFa has integrated torque sensors in each of its six joints offering superior power and force limiting performance. Together, these prevent the risk of injury by bringing GoFa to an immediate stop if it senses any contact witha human worker.

### Easy set-up and operation

Set up and configuration is easy with intuitive, graphical Apps directly on the FlexPendant. You can move your robot using lead through in no time.

**Faster performance for greater productivity** GoFa offers a maximum Tool Center Point (TCP) speed of up to 2,2 m/s,<sup>1</sup> faster than other cobots in its class. GoFa can perform more operations in a set period than competing robots.



## **Key features:**



## Collaborative safety

- Superior power and force limiting performance through integrated torque sensors,
- Safe design of robot, rounded geometry, no pinch/trap points,
- Safety certified Category 3, PL d.



## Applications

- Machine tending,
- Welding,
- Palletizing,
- Assembly,
- Screwdriving,
- And many more...



## Productivity

- With a TCP speed of up to 2,2 m/s<sup>2</sup>, GoFa is faster than other cobots in its class,
- Up to 1,62 m reach, 14% longer than other comparable robots,
- Up to 20% energy savings,
- Best-in-class repeatability of 0,02 mm on the market.



### Easy to use

- Enhanced interaction with arm side interface,
- Lead-through anywhere on the robot,
- Wizard easy programming,
- SafeMove configurator App on the FlexPendant.

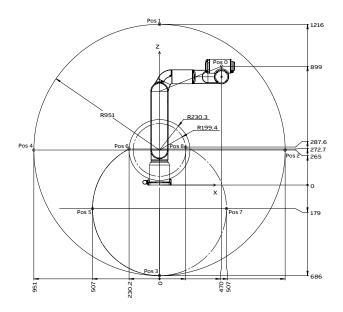
<sup>2</sup> Safe collaborative speed will be lower, refer to the SafeMove configurator App for recommendation. Always do a safety risk assessment of your cobot application.

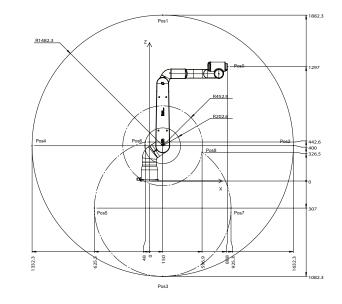
Specification					
	GoFa 5	GoFa 12	GoFa 10		
Reach (mm)	950 (wrist)	1270 (wrist)	1520 (wrist)		
	1050 (flange)	1370 (flange)	1620 (flange)		
Payload (kg)	5	12 1			
Arm load (kg)	1 (mounted on axis 4)	1 (mounted on axis 2, 3, or 4)	1 (mounted on axis 2, 3 or 4)		
Number of axes	6	6	6		
Protection	IP54	IP67	IP67		
Mounting	Any angle, including table m	Any angle, including table mounting, wall mounting, and ceiling mounting			
Controller	OmniCore C30				
Customer power supply	24V/2A supply				
Customer signals	4 signals (for IO, Fieldbus, or Ethernet)				
Tool flange	Standard ISO 9409-1-50				
Functional safety	SafeMove Collaborative included all safety functions certified to Category 3, PL d				

Performance				
	GoFa 5	GoFa 12	GoFa 10	
Max TCP Velocity	2,2 m/s	2 m/s	2 m/s	
Max TCP acceleration (Controlled motion for nominal load)	36,9 m/s²	27 m/s²	28 m/s²	
Max TCP acceleration (e-stop for nominal load)	61,6 m/s²	79 m/s²	94 m/s ²	
Pose repeatability	0,02 mm	0,02 mm	0,02 mm	

Physical				
	GoFa 5	GoFa 12	GoFa 10	
Dimensions robot base	165 x 165 mm	200 x 200 mm	200 x 200 mm	
Veight 28 kg		48 kg	51 kg	

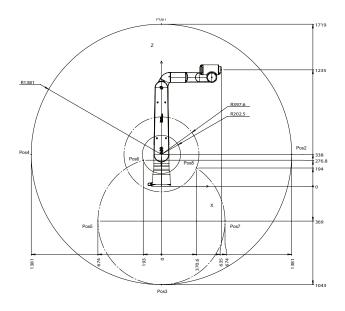
Movement						
	GoFa 5		GoFa 12		GoFa 10	
Axis movement	Working range	Axis max. speed	Working range	Axis max. speed	Working range	Axis max. speed
Axis 1 rotation	-180° to 180°	125 °/s	-270° to 270°	120 °/s	-270° to 270°	120 °/s
Axis 2 arm	-180° to 180°	125 °/s	-180° to 180°	120 °/s	-180° to 180°	120 °/s
Axis 3 arm	-225° to 85°	140 °/s	-225° to 85°	125 °/s	-225° to 85°	125 °/s
Axis 4 wrist	-180° to 180°	200 °/s	-180° to 180°	200 °/s	-180° to 180°	200 °/s
Axis 5 bend	-180° to 180°	200 °/s	-180° to 180°	200 °/s	-180° to 180°	200 °/s
Axis 6 turn	-270° to 270°	200 °/s	-270° to 270°	200 °/s	-270° to 270°	200 °/s





02 GoFa 10 Working range, Side view

01 GoFa 5 Working range, Side view



03 GoFa 12 Working range, Side view

We reserve the right to make technical changes or modify the contents of this document without prior notice. With regard to purchase orders, the agreed particulars shall prevail. ABB AG does not accept any responsibility whatsoever for potential errors or possible lack of information in this document. We reserve all rights in this document and in the subject matter and illustrations contained therein. Any reproduction, disclosure to third parties or utilization of its contents – in whole or in parts – is forbidden without prior written consent of ABB AG. Copyright© 2023 ABB All rights reserved